
## SPINAL CORD MEDICINE

# **Expected Outcomes:** What You Should Know

## A Guide for People with C6 Spinal Cord Injury



## **Consumer Guide Panel Members**

Gale Whiteneck, PhD (Chair) (Research) Craig Hospital Englewood, CO

Carole Adler, BA, OTR (Occupational Therapy, Spinal Cord Injury) Santa Clara Valley Medical Center San Jose, CA

Sharon Blackburn, PT (Physical Therapy, Spinal Cord Injury) Craig Hospital Englewood, CO

Robert D. Hendricks, PhD (Health Systems Specialist) VA Puget Sound Health Care System National Spinal Cord Injury and Disorders Strategic Health Group Seattle, WA

Kelly Johnson, RN, MSN, CFNP, CRRN (Nursing, Spinal Cord Injury) Craig Hospital Englewood, CO

Harley Thomas (Consumer) Paralyzed Veterans of America Washington, DC

## Consumer Focus Group Members

J. Fred Cowell (Chair) Paralyzed Veterans of America Washington, DC

Ronald P. Amador California Paralyzed Veterans Association, Inc. Long Beach, CA **Craig Bash, MD** PVA Member Bethesda, MD

**Robert Herman** Paralyzed Veterans of America Washington, DC

Ronald P. Hoskins PVA Delaware-Maryland Chapter Christiana, DE

Kenneth C. Huber PVA Michigan Chapter Novi, MI

John T. Jackson PVA Virginia Mid-Atlantic Chapter Richmond, VA

## **Consortium Member Organizations**

American Academy of Orthopedic Surgeons American Academy of Physical Medicine and Rehabilitation American Association of Neurological Surgeons American Association of Spinal Cord Injury Nurses American Association of Spinal Cord Injury Psychologists and Social Workers American College of Emergency Physicians American Congress of Rehabilitation Medicine American Occupational Therapy Association American Paraplegia Society American Physical Therapy Association American Psychological Association American Spinal Injury Association Association of Academic Physiatrists Association of Rehabilitation Nurses **Congress of Neurological Surgeons** Eastern Paralyzed Veterans Association Insurance Rehabilitation Study Group Paralyzed Veterans of America U.S. Department of Veterans Affairs

Copyright © 2002 Paralyzed Veterans of America

This guide has been prepared based on scientific and professional information found in *Outcomes Following Spinal Cord Injury: Clinical Practice Guidelines for Health-Care Professionals* published September 1999. Users of this guide should periodically review this material to ensure that the advice herein is consistent with current reasonable clinical practice.

## Contents


Who Should Read This Guide?2
Why Is This Guide Important?2
What Are "Outcomes"?
What Influences Outcomes after SCI?4
Figure 1: Level C6 Sensation Diagram5
What Activity Outcomes Can I Expect After a C6 Spinal Cord Injury?6
Table 1. Expected Outcomes—Level C6 Complete Spinal Cord Injury8
Table 2. Questions and Actions
Appendix A: Resources for People with SCI12
Medical History14
Equipment Diary15
Emergency Information16
Insurance Information16
Attendant/Caregiver Information16
Acknowledgements17

## Who Should Read This Guide?

- People with C6 complete spinal cord injury (SCI).
- Family, friends, personal care attendants, and other caregivers.
- Health-care professionals, especially rehabilitation staff.
- Case managers and payers of services and equipment.

This consumer guide is based on the clinical

practice guideline about outcomes following traumatic SCI currently available for health-care professionals. Tell your health-care team to contact the Paralyzed Veterans of America (PVA) Distribution Center toll-free at **(888) 860-7244** to purchase any guideline or consumer guide, or visit the Consortium for Spinal Cord Medicine's web site for a free download at **www.scicpg.org.** 



#### Why Is This Guide Important?

This is one in a series of eight guides that describe outcomes according to level of injury. **This Guide deals with a complete C6 SCI**—injury to the sixth cervical spinal cord segment with complete paralysis below the level of injury. The purpose of this series of guides is to describe what people with different levels of SCI can reasonably expect for daily functions.

This information can help people with SCI and those who care for and about them to understand the present and plan for the future. It explains important information that can be useful to you, like:

- What can a person with SCI expect to do one year after injury?
- What help will be needed with daily life tasks at home, at work, and in the community?
- What equipment can help make a person with SCI more independent?

A spinal cord injury (SCI) is damage to the spinal cord resulting in a loss of movement or feeling. The spinal cord is a bundle of nerves that runs through the bones making up the spinal column. The spinal cord does not have to be totally cut or torn for a loss of functioning to occur. On the other hand, a person can "break their back or neck," and not have a spinal cord injury if only the bones around the spinal cord (vertebrae) were damaged and the spinal cord was not affected. In these situations, the individual may not have paralysis after the bones are stabilized.

Rings of bone called vertebra surround the spinal cord. These "back bones" make up the spinal column. The higher the injury to the spinal cord, the more the individual usually experiences activity limitations. The vertebrae in the neck are called cervical vertebrae. The top vertebra is C1; the next is C2, and so on. Cervical spinal cord injuries usually cause loss of function in both arms and legs. This is called tetraplegia, sometimes referred to as quadriplegia.

#### What Are "Outcomes"?

When we talk about "outcomes" after SCI, we mean many things:

- Movement/sensory recovery
- Ability to perform common daily functions
- Social life in the community
- Overall quality of life

An outcome is a change that happens to you because of an event, such as a spinal cord injury. These can be described in the following ways:

- Impairment outcomes—health problems or illnesses.
- Activity outcomes—basic tasks you do for self-care (breathing, eating, dressing, and moving around). These activities can be done with or without help from special medical equipment or another person.
- **Participation outcomes**—ways you connect with others in the community like being a friend, partner, parent, student, employee, or volunteer.

• Life satisfaction outcomes—reports from you of how you see yourself and your quality of life.

This Guide focuses mostly on *activity outcomes*. The other outcomes described above are difficult to explain for each person. You should think about ways to pursue your own interests following your injury. Ways you can participate may include:

- Connecting with other people (in person, by telephone, or by email).
- Changing your physical environment and lifestyle to allow you to do your job, go to school, and have fun.
- Asking your friends, family, and others for suggestions.
- Planning to stay healthy, active, and satisfied (ask your health-care team).
- Going back to school and continuing your education.

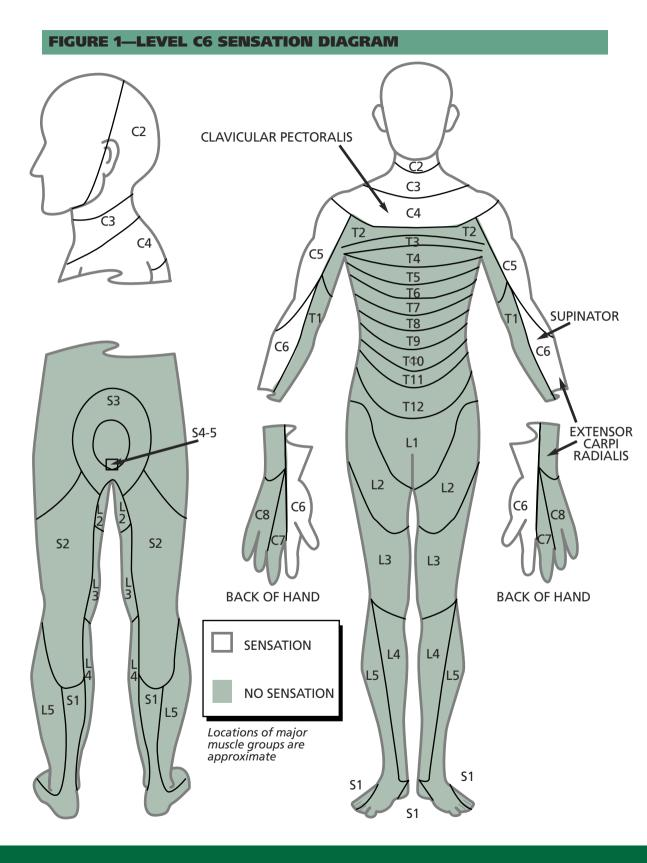
## This Guide is an educational tool!

Feel free to share it with your health-care providers when you discuss what activities you may expect to do one year after injury. The recommendations within this consumer guide are based on scientific research used in the Consortium's clinical practice guideline (CPG) *Outcomes Following Traumatic Spinal Cord Injury: Clinical Practice Guidelines for Health-Care Professionals* published in September 1999. Order your copy by calling the PVA Distribution Center toll-free at **(888) 860-7244** or download a free copy by visiting the Consortium for Spinal Cord Medicine web site at **www.scicpg.org.** 

#### What Influences Outcomes after SCI?

A spinal cord injury changes many things. Those changes depend on many factors. Each part of the bundle of nerves called the spinal cord controls different parts of the body.

By now, you know what "C6" means, but friends and family members may find some explanation helpful. The spine has four sections: cervical (C), thoracic (T), lumbar (L), and sacral (S). It also has 33 bones, called vertebrae. Each vertebra is associated with a spinal nerve. A simple system of one letter and one number acts as shorthand for the SCI (Figure 1). The letter shows the section, and the number shows the injured nerves. The level of injury determines what parts of



the body lose muscle and sensory function. The severity or completeness of the injury determines whether some or all motor and sensory function is lost. This guide is intended for someone with complete paralysis below C6.

Cervical (neck) injuries usually result in four-limb paralysis called tetraplegia. A person with complete C6 SCI does not have the ability to move their trunk or legs. They have limited movement of the arms and should be able to move their shoulders, bend their elbows, and extend their wrists. A person with C6 SCI will experience low endurance, may have difficulty taking deep breaths, and may need help to cough.

The position of key muscle groups still working after a C6 spinal cord injury are indicated in Figure 1. They may include:

- Clavicular pectroalis (brings arm across chest)
- Extensor carpi radialis (extends wrist and closes hand)
- Supinator (turns palm up)

Other factors affect outcomes. They include:

- Health before injury
- Current general health status and body build
- Age
- Associated injuries
- Secondary complications
- Support network of family and friends
- Financial situation
- Home and work environment (accessibility; attitudes)
- Access to and availability of healthcare and rehabilitation services
- Participation in community activities

## What Activity Outcomes Can I Expect after a C6 Spinal Cord Injury?

Table 1 lists life activities, such as breathing, eating, dressing, and moving around. For each activity, it explains what many people with a C6 SCI can reasonably expect one year after injury. It is important to understand what "reasonably expect" means. **Table 1 uses averages.** In the real world, outcomes vary from person to person for the same level of injury. Your health-care team can help to set goals for you since outcomes are very specific to each person. Table 1 provides a space for you and your health-care team to customize your goals.

#### **Important:**

Table 1 is a general guide for expected outcomes for a C6 complete spinal cord injury. **It's a goal to work toward, not a guarantee!** For every activity listed, some will not be appropriate or achievable for everyone with a C6 SCI. Your outcomes may not match table 1 within the timeframe suggested or you may exceed the goals listed. The expected outcomes listed here are based on research and clinical experience, but they're based on other people with SCI—not on you.

The outcomes in table 1 are described in terms of the need for help with specific activities. The table has three categories: independent (I), some assist (S), or total assist (T). Several activities have more than one category marked. It is possible to move your head, neck, and shoulders, bend your elbows, and hold your wrists up. However, outcomes vary from person to person, so some C6 injured people may not have equal strength and sensation in both arms and wrists. Most likely, you will be able to push a manual wheelchair, but may choose to use a power wheelchair for long distances or on uneven ground. You may need assistance for activities out of the wheelchair, such as bathing, toileting, lower body dressing, and transfers. You may be independent with many of your activities once in your wheelchair, depending on your ability to change the position of your body, the extent to which you can use your hands, your need for equipment, and the accessibility of your home.

Special equipment you may need or want for certain activities is also listed. Your rehabilitation treatment team may have different suggestions. Equipment needs, like outcomes, may change over time.

*Availability of personal care assistance* is expected to be 10 hours daily, which includes personal care and home-making. With a C6 injury, you should be able to explain

TABLE 1.			ASSISTANCE TYPE:
Expected Outcon	nes—Level	Expected Outcomes—Level C6 Complete Spinal Cord Injury	I=Independent
Name:		Date:	S=Some Assist T-Total Acciet
Individual Goals recommended by:	commended l	y:	
Activity	Assistance	Equipment*/Comments	Individual Goals
Breathing	_	-May require assistance to clear secretions	
Eating	SI	-Adaptive devices may be needed: -U-cuff -Tenodesis splint -Adapted utensils and plate guard	
Bathroom Functions: –Bowel care –Bladder care	S.T.	<ul> <li>Padded tub bench with commode cutout or padded shower/commode chair</li> <li>Other adaptive devices as needed</li> <li>May be independent with leg bag emptying</li> </ul>	
Personal care: –Dressing	- S	Dressing: 	
-Grooming	S/I	-Audpuive devices as needed Grooming: -Adaptive devices as needed, e.g.,	
-Bathing	– SI	<ul> <li>U-curit, adapted nanales</li> <li>Bathing:</li> <li>Upper extremities</li> <li>Lower extremities</li> <li>Padded tub transfer bench or shower/commode chair</li> <li>Handheld shower</li> </ul>	
		-Adaptive devices as needed	

Positioning/Pressure Relief	_	Wheelchair: –Power recline –Pressure-reliaf cushion
	S/I	-Postural support devices Bed: -Pressure-relief mattress (may be needed)
Mobility: –Bed	S	Bed: –Full electric hospital bed with side rails or full to king standard bed
-Transfers	I/S/I	Transfers: Transfer board Bower or morehaviral lift
–Wheelchair use	_	Power: May require power recline or
	I/S/I	-Manual: Lightweight rigid or folding frame with modified rims (assistance
Standing	I/S	Standing: Ctanding frame
-Transportation	_	Transportation: 
Communication	_	-Adaptive devices as needed -Tenodesis splint -Writing splint for keyboard use, but- ton pushing, page turning, object manipulation
Homemaking	S/T	-Adaptive devices as needed

everything an assistant needs to know about your care. You will require assistance to perform most of your personal care activities to meet basic care and safety requirements. Activities you should be able to do independently are eating and some grooming activities, but these will require adaptive equipment and set-up.

It's a good idea for you and your health-care team to check your equipment from time to time to make sure it's in good shape and working well for you. As you age, your equipment needs may change. Rehabilitation staff can keep you up-todate about new designs and products that may fit your changing needs.

Modifications to your home and workplace will be needed for you to do as much as possible. **Safety and accessibility are significant considerations**. Ask your rehabilitation staff for referrals to rehabilitation therapists who specialize in accessibility for an evaluation of your home and work environments. This should provide you with helpful architectural and other changes that may help you accomplish as much as possible.

Activities can change over time. They can improve, lessen, or both. Keep in touch with your health-care team for regular reviews of how you are doing. They may be able to help meet your needs with different services, assistance, equipment, or repairs.

It is important to know that changes and improvements in function will not happen all at once. **Rehabilitation is a lifetime process**...it does not end when you leave the rehabilitation facility. In order to master your life after a spinal cord injury, you will need courage, commitment, and a sense of challenge.

A spinal cord injury does not necessarily lessen satisfaction with life. Life satisfaction is your answer to the question, "Is my life going well, according to the standards that I choose to use?" Your degree of life satisfaction is **not** strongly related to your type or your level of SCI. For example, some people with C6 spinal cord injury can be more satisfied with their lives than people without a spinal cord injury or with other types of SCI. You will notice that your perspective on life will change with time. As one individual noted, "The person I am after a spinal cord injury is different, but improved from the way I used to be. I still wouldn't mind visiting the old me, however." Satisfied people have been found to take better care of themselves, maintain their health, and prevent medical complications.

Your personal satisfaction is more related to ways you connect with others in the community. Therefore, your ability to form friendships or be a partner, student, employee, or volunteer is very important. For people with cervical injuries, it requires effort to manage personal care, get out in the community, and make productive uses of time. Sometimes a brief review of participation outcomes (social life in the community) can help you stretch your imagination and think of ways to improve things (see **table 2** below).

\_

Questions and Actions							
Questions	Actions						
Is there adequate money to meet housing, food, and health-care needs?	<ul> <li>Review benefits.</li> <li>Budget with your financial planner, social worker, or case manager.</li> </ul>						
How do I make and keep friendships and relationships?	<ul><li>Review your skills with your counselor or psychologist.</li><li>Join a peer group.</li></ul>						
How can I best organize and manage my care?	Discuss personal care management with your health educator.						
How can I feel useful and productive?	<ul> <li>Discuss vocational, volunteer, and education options with your vocational counselor.</li> <li>Work, go back to school, or volunteer.</li> </ul>						
How do I get around in my community?	<ul> <li>Discuss transportation and community mobility with your case manager, rehabilitation therapist, social worker, independent living center, or local PVA chapter.</li> </ul>						

TABLE 2:

Meaningful activities are available to people with even the more physically limiting spinal cord injuries. During rehabilitation, you learned the need to become an expert on spinal cord injury so you could educate your family, friends, partners, and personal care attendants. In addition to education, it is important to advocate assertively for your needs. This is sometimes difficult to do, but is important if you are to succeed in developing a satisfying life in which you make meaningful contributions to your community and achieve important things you want.

## Appendix A

#### **Resources for People with SCI**

Look in your local phone book to find federal, state, county, and local government agencies. For information on local resources, call the National Council on Independent Living at (703) 525-3406 or check the Internet at www.spinalcord.uab.edu.

#### Housing

Assisted living; personal care homes; return to own home; independent living centers; state veterans homes; nursing home placement; housing authority for subsidized housing and rental aid programs; local realtor; U.S. Department of Housing and Urban Development.

#### Finances

Supplement Security Income (SSI); Social Security Disability Income (SSDI); VA\* for veterans who served in wartime or are connected to a branch of military service; workers' compensation; food stamps; Aid to Families with Dependent Children (AFDC); State department of rehabilitation services.

#### Transportation

Local public transit authority; area agency on aging; state division of rehabilitation services; Medicaid taxi services; VA\*; independent living centers; places of worship (churches, synagogues, mosques); rental van services.

#### Caregiver support

VA\* for respite for veterans; respite care through local hospitals and nursing homes; homemaker services through VA\* or state funding; local support groups; mental health center or professional; the National Caregivers Association.

## Personal care assistance

Home health agencies; independent living centers; family members; training of people who can hire and manage their own employees; Medicaid waiver programs; state funding options; VA\*.

#### Peer support

Independent living centers; local rehabilitation hospitals; PVA\*; National Spinal Cord Injury Association; local SCI or PVA\* chapters; disabilityspecific support groups.

#### Home access

Independent living centers; civic groups; houses of worship; state department rehabilitation services; Medicaid waiver programs; VA\*; PVA\* Architecture; workers' compensation.

#### Adaptive equipment

VA\*; independent living centers; PVA\*; National Spinal Cord Injury Association; Medicare; private insurance.

#### Leisure, sports, and recreation

Independent living centers; PVA\*; National Spinal Cord Injury Association; houses of worship; YMCA/YWCA; local fitness centers; county parks and recreation service; Chamber of Commerce; state sports associations; senior citizen centers.

## Individual, family, and caregiver support

Independent living centers; local rehabilitation hospitals; mental health center or professional; local SCI or PVA\* chapters; disability-specific support groups.

#### Jobs, vocational help

State employment agency; independent living centers; state division of rehabilitation services; VA\*.

\*VA = Department of Veterans Affairs; PVA = Paralyzed Veterans of America. References to VA are appropriate for veterans only.

## **Medical History**

Name
Date of birth:/ Sex: $\Box$ M or $\Box$ F
Date of spinal cord injury:/
Level of injury: Complete Incomplete
Allergies, including medications:

List medications taken regularly (prescription and over-the-counter):

1	_ 7
2	
3	
4	
5	
6.	12

List medications taken as needed (prescription and over-the-counter):

1	7
2	
3	
4	
5	
6.	12

Equipment	Diary
-----------	-------

(e.g., wheelchair, bed, cushion(s), mattress/overlay, shower chair/commode)

Warranty Expiration									
Date received									
Vendor/ Manufacturer									
Serial Number									
Size									
Item Type									

## **Emergency Information**

In Case of Emergency, Call:	
Relationship:	
Phone Number: ()	
Alternative Phone Number: ()	
Insurance Information	
Name of Insurance Company:	
Identification Number:	
Group Number:	
Phone Number: ()	
Attendant/Caregiver Information	
Name:	Date Hired:
Address:	
Citzu	

City:	State: Zip:
Home Phone: ()	
Cell Phone: ()	
Pager Number: ()	
Email Address:	

## Acknowledgements

The Consortium for Spinal Cord Medicine Clinical Practice Guidelines is composed of 19 organizations committed to improving spinal cord injury (SCI) care and treatment. The **Consortium Steering Committee** established a clinical guideline development (CPG) panel to make recommendations on expected outcomes following SCI. The recommendations within this consumer guide are based on scientific research compiled from 1966 to 1999 and used in the Consortium's CPG Outcomes Following Traumatic Spinal Cord Injury: Clinical Practice Guidelines for Health-Care Professionals. The CPG development panel was assisted by an expert team from the University of North Carolina at Chapel Hill who reviewed the literature and determined the quality of the research. Paralyzed Veterans of America provided financial support and administrative resources for all aspects of guideline and consumer guide development.

The consumer guide panel was chaired by Gale Whiteneck and consisted of five members with experience in assessment of functional outcomes following spinal cord injury—Carole Adler, Sharon Blackburn, Robert Hendricks, Kelly Johnson, and Harley Thomas. Meeting life's demands in spite of a spinal cord injury requires much adaptation. For many with SCI, limitations in activities of daily living are a major life-limiting problem. Creation of this series of consumer guides required a diverse, experienced, and sensitive panel. The Consortium would like to thank all members of the consumer guide panel for providing the essential ingredients of knowledge, experience, empathy, and practicality.

The Consortium is also appreciative of the outstanding work of the entire PVA publications support staff. In particular, the Consortium would like to recognize graphic designer and illustrator Sarah Ornstein, PVA Senior Editor Patricia E. Scully, Project Administrator Dawn M. Sexton, and Consortium Coordinator J. Paul Thomas. Also, we would like to recognize professional writer Barbara Shapiro for her work on the initial draft document.

In the end, it is those with SCI who are continually living with their injury are the best evaluators of a teaching tool such as this consumer guide. The Consortium would like to thank the consumer focus group for their critical review and comments on the manuscript, including Chairman Fred Cowell, Ronald Amador, Craig Bash, Robert Herman, Ronald Hoskins, Kenneth Huber, and John Jackson. Their varied life experiences with SCI provided wise perspectives that refined and improved the consumer guide. Finally, it is essential to recognize all investigators studying the measurement of functional outcomes following SCI. Research is the source of solutions; there is still much to be done in the future. This field continues to be a fertile area for research! The Consortium will continue to develop clinical practice guidelines and consumer guides on topics in spinal cord injury care. Look for consumer guides on other topics in spinal cord injury at www.scicpg.org.

## Notes

(This space can be used to record additional medical history details.)

## Notes

(This space can be used to record additional medical history details.)





Administrative and financial support provided by

PARALYZED VETERANS OF AMERICA 801 Eighteenth Street, NW Washington, DC 20006-3517 (800) 424-8200 • (800) 795-3427 tty • www.pva.org

(888) 860-7244 (toll-free distribution center) www.scicpg.org (Consortium for Spinal Cord Medicine web site)

March 2002